


# BROMIC **SMART-HEAT™**

Divided into our distinct Platinum and Tungsten ranges, all Bromic outdoor heaters are designed and engineered in-house and are constructed from premium materials to create products that strike the perfect balance between performance, reliability and beauty.



# PLATINUM SMART-HEAT™ GAS



The Platinum Smart-Heat™ Gas heater series spreads heat and comfort evenly in all areas, with a soft and soothing red glow. Builwith pure premium materials and designed with elegance, there is no compromise on performance, reliability and beauty.






# PLATINUM SMART-HEAT™ ELECTRIC


BROMIC

Available in black and white, our Platinum Smart-Heat Electric heater is specifically suited for low-clearance and design-focused spaces in mind. This slim-line, stainless steel unit spreads comfort evenly in its space, all while minimising light emission and blending seamlessly into the background with our recess mounting solutions.






# TUNGSTEN SMART-HEAT™ GAS



Our Tungsten Smart-Heat™ Gas heater has a durable, soft flowing curved facia and engineered body, which produces formidable heat to create a truly comfortable outdoor space. Its easy pivot arm allows for greater positioning and directional heat control. This heater also has a range of accessories available to provide versatility in mounting & controller options.



# TUNGSTEN SMART-HEAT™ ELECTRIC

Our Tungsten Smart-Heat™ Electric series offers high performance radiant heating to outdoor and semi-enclosed spaces alike, with an industrial design style. It also boasts a high-temperature coating to suit all environments. With a stainless-steel construction, its durable element will emit a soft red glow to create a warm ambience in your space.



# TUNGSTEN SMART-HEAT™ PORTABLE

It's neutral black finish, and award-winning design makes it a piece of modern art. The Tungsten Smart-Heat™ Portable heater offers efficient directional heat and a versatile heating solution for the outdoor settings. It's modular construction with built-in wheels allows for easily manoeuvrability throughout tighter spaces.

# SMART-HEAT™ WIRELESS CONTROLLERS

With the option to connect groups of heaters from a single point as well as dimming heating outputs, the Smart-Heat™ range of controllers provide a simple, yet powerful solution to controlling your environment.

Learn more about our wireless control options bromic.com/gowireless



# DESIGN SERVICE

As part of our complementary service, Bromic Heating Specialists will custom design and tailor a solution to best heat your outdoor living and entertainment spaces.

Learn more about our design service bromic.com/designservice



## PLATINUM

## SMART-HEAT™ GAS

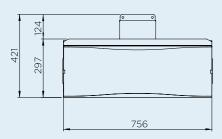
MODEL NUMBER	300 SERIES	500 SERIES
FUEL TYPE	LPG   NG	LPG   NG
COLOUR	BLACK	BLACK
HEAT AREA	15M <sup>2</sup>	20M²
ELECTRICAL CONNECTION	220 - 240 Va.c.	220 - 240 Va.c
MINIMUM FLOOR CLEARANCE	2,000MM	2,000MM
MOUNTING OPTIONS		
CEILING MOUNT	Χ	Χ
WALL MOUNT	Χ	Χ
RECESSED   FLUSH MOUNT	-	-
CEILING POLE MOUNT	Χ	Χ
FREESTANDING	-	-
CONTROL OPTIONS		
ON   OFF	Χ	Χ
DIMMER	-	-
MASTER REMOTE	-	-

Measurements displayed within this catalogue are minimum requirements for installation. Bromic takes no responsibility for incorrect or non-compliant installations.

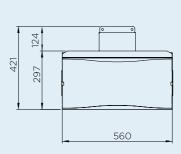
All measurement in this catalogue are displayed in mm.

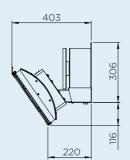
## PRODUCT MEASUREMENTS

500 SERIES



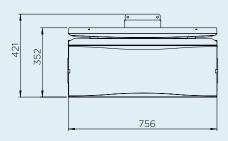
300 SERIES



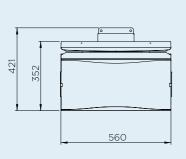


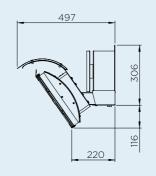
## PRODUCT MEASUREMENTS WITH HEAT DEFLECTOR

500 SERIES



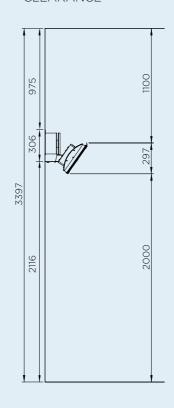
300 SERIES



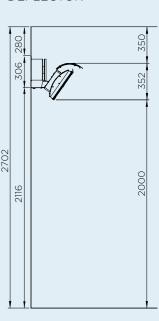


### WALL MOUNT CLEARANCE

WALL MOUNT OPTIONS

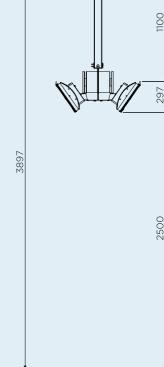


WALL MOUNT CLEARANCE WITH HEAT DEFLECTOR




CEILING POLE CLEARANCE

CEILING MOUNT OPTIONS



CEILING POLE CLEARANCE WITH HEAT DEFLECTOR



BRACKET MEASUREMENTS



## PLATINUM

# SMART-HEAT™ ELECTRIC

MODEL NUMBER	2300W SERIES	3400W SERIES
FUEL TYPE	ELECTRIC	ELECTRIC
COLOUR	BLACK   WHITE	BLACK   WHITE
HEAT AREA	6M <sup>2</sup>	10M <sup>2</sup>
RATED CURRENT	220 - 240V/9.6A	220 - 240V/14.2A
MINIMUM FLOOR CLEARANCE	WALL 1800   CEILING 2400	WALL 1800   CEILING 2400
MOUNTING OPTIONS		
CEILING MOUNT	Χ	Χ
WALL MOUNT	Χ	Χ
RECESSED   FLUSH MOUNT	Χ	Χ
CEILING POLE MOUNT	Χ	Χ
FREESTANDING	-	-
CONTROL OPTIONS		
ON   OFF	Χ	Χ
DIMMER	Χ	Χ
MASTER REMOTE *	Χ	Χ

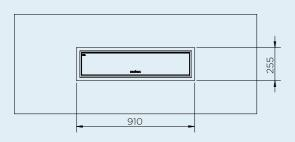
 $\label{thm:measurements} \mbox{ Measurements displayed within this catalogue are minimum requirements for installation.}$ 

Bromic takes no responsibility for incorrect or non-compliant installations.

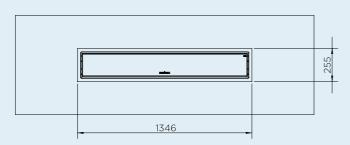
All measurement in this catalogue are displayed in mm.

\* Controls up to six zones of heaters with unlimited heaters per zone from a single control. Works only with dimming controllers. Control operates within 30m of heaters..

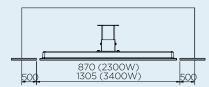
## **CEILING RECESS FRAME 2300W**

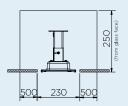


## **CEILING RECESS FRAME 3400W**

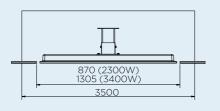


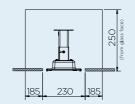
### **MINIMUM CAVITY OPTION 1**



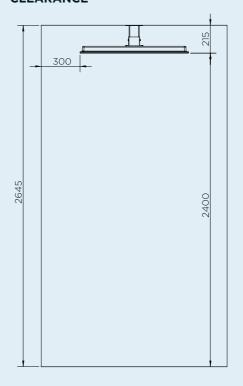


### MINIMUM CAVITY OPTION 2

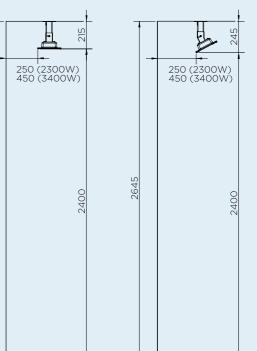




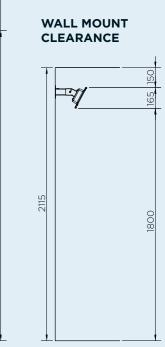
### **CEILING MOUNT CLEARANCE**



FRONT DOWN MOUNT

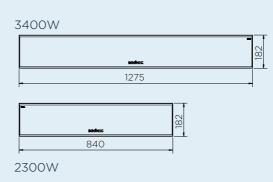


ANGLE MOUNT

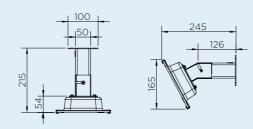


## **CEILING POLE**

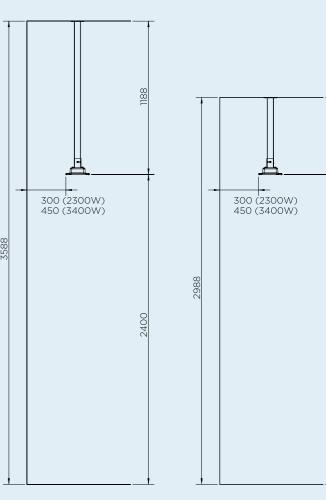
### PRODUCT **MEASUREMENTS**



### **BRACKET MEASUREMENTS**



## CLEARANCE



## TUNGSTEN

## SMART-HEAT™ GAS

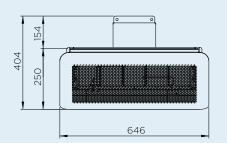
MODEL NUMBER	300 SERIES	500 SERIES
FUEL TYPE	LPG   NG	LPG   NG
COLOUR	BLACK	BLACK
HEAT AREA	15M <sup>2</sup>	20M²
ELECTRICAL CONNECTION	220 - 240 Va.c.	220 - 240 Va.c
MINIMUM FLOOR CLEARANCE	2000MM	2000MM
MOUNTING OPTIONS		
CEILING MOUNT	Χ	X
WALL MOUNT	X	X
RECESSED   FLUSH MOUNT	-	-
CEILING POLE MOUNT	Χ	X
FREESTANDING	-	-
CONTROL OPTIONS		
ON   OFF	X	Χ
DIMMER	-	-
MASTER REMOTE	-	-

Measurements displayed within this catalogue are minimum requirements for installation. Bromic takes no responsibility for incorrect or non-compliant installations.

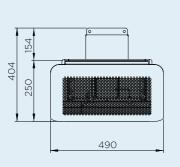
All measurement in this catalogue are displayed in mm.

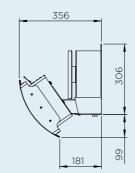
## PRODUCT MEASUREMENTS

500 SERIES



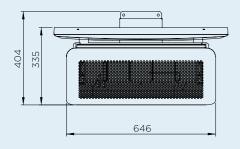
300 SERIES



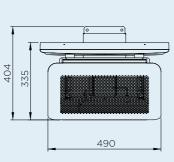


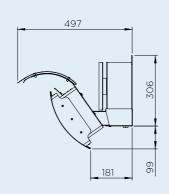
# PRODUCT MEASUREMENTS WITH HEAT DEFLECTOR

500 SERIES



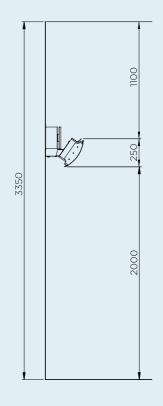
300 SERIES



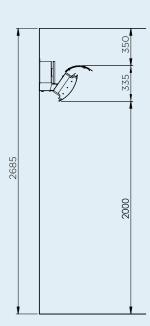


### WALL MOUNT CLEARANCE

WALL MOUNT CLEARANCES

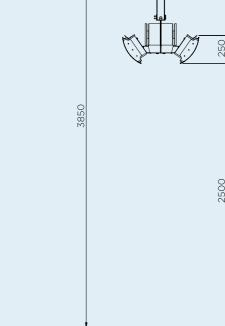


WALL MOUNT CLEARANCE WITH HEAT DEFLECTOR

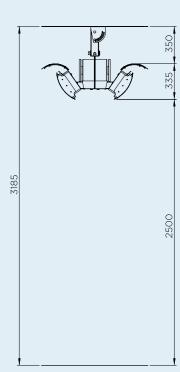


CEILING POLE CLEARANCE

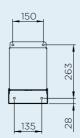
CEILING MOUNT CLEARANCES



CEILING POLE CLEARANCE WITH HEAT DEFLECTOR



BRACKET MEASUREMENTS



## TUNGSTEN

## **SMART-HEAT™ ELECTRIC**

MODEL NUMBER	2000 SERIES	3000 SERIES	4000 SERIES	6000 SERIES
FUEL TYPE	ELECTRIC	ELECTRIC	ELECTRIC	ELECTRIC
COLOUR	BLACK   WHITE	BLACK   WHITE	BLACK   WHITE	BLACK   WHITE
HEAT AREA	6M <sup>2</sup>	9M²	12M²	15M <sup>2</sup>
RATED CURRENT	220 - 240V/8.3A	220 - 240V/12.5A	220 - 240V/16.6A	220 - 240V/25A
MINIMUM FLOOR CLEARANCE	WALL 1800 MM	CEILING 2400 MM	WALL 1800 MM	CEILING 2400 MM
MOUNTING OPTIONS				
CEILING MOUNT	X	X	X	Χ
WALL MOUNT	X	X	X	Χ
RECESSED   FLUSH MOUNT	X	X	X	Χ
CEILING POLE MOUNT	X	X	X	X
FREESTANDING	-	-	-	-
CONTROL OPTIONS				
ON   OFF	Χ	X	Χ	X
DIMMER	Χ	X	Χ	Χ
MASTER REMOTE *	Χ	X	Χ	Χ

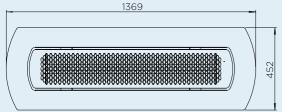
Measurements displayed within this catalogue are minimum requirements for installation. Bromic takes no responsibility for incorrect or non-compliant installations. All measurement in this catalogue are displayed in mm.


## **CEILING RECESS**



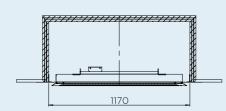
## CEILING RECESS FRAME

2000W & 4000W

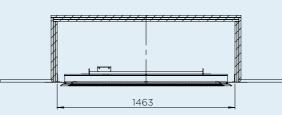




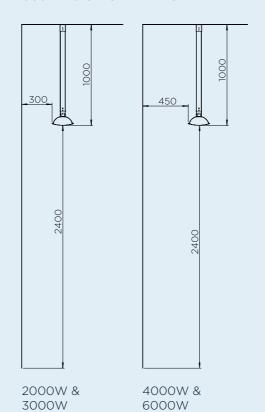
## 2000W & 4000W



3000W & 6000W

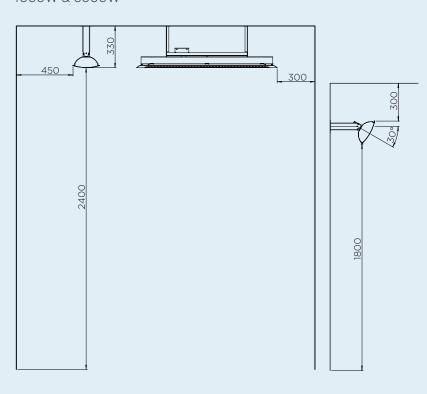


## CEILING POLE SUSPENSION CLEARANCE



### **CEILING & WALL CLEARANCE**

4000W & 6000W



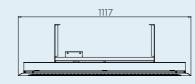
### PRODUCT MEASUREMENTS



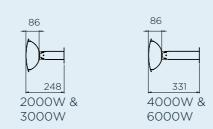
### 3000W & 6000W



#### 2000W & 4000W

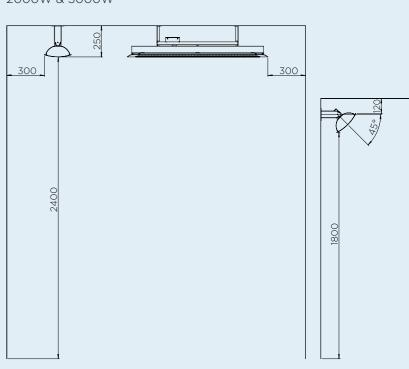


### BRACKET MEASUREMENTS



## **CEILING & WALL CLEARANCE**

2000W & 3000W



<sup>\*</sup> Control up to six zones of heaters with unlimited heaters per zone from a single control. Works only with dimming controllers. Control operates within 30m of heaters

## TUNGSTEN

# SMART-HEAT™ PORTABLE

## MODEL NUMBER

FUEL TYPE	LPG
COLOUR	BLACK
HEAT AREA	20M²
ELECTRIC CONNECTION	-
MINIMUM CEILING CLEARANCE	1000MM

## MOUNTING OPTIONS

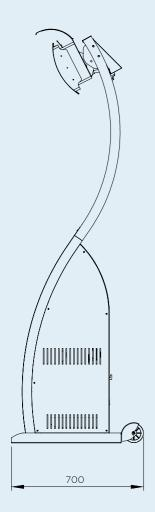
CEILING MOUNT	-
WALL MOUNT	-
RECESSED   FLUSH MOUNT	-
CEILING POLE MOUNT	-
FREESTANDING	×

## **CONTROL OPTIONS**

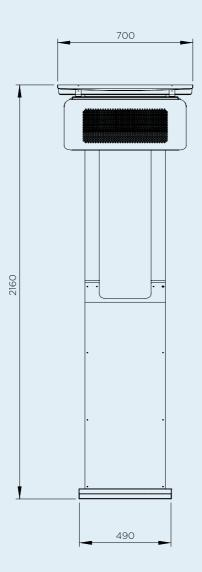
ON   OFF	-
DIMMER	-
MASTER REMOTE	_

Measurements displayed within this catalogue are minimum requirements for installation. Bromic takes no responsibility for incorrect or non-compliant installations.

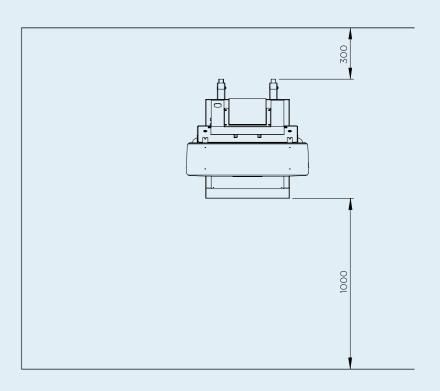
All measurement in this catalogue are displayed in mm.

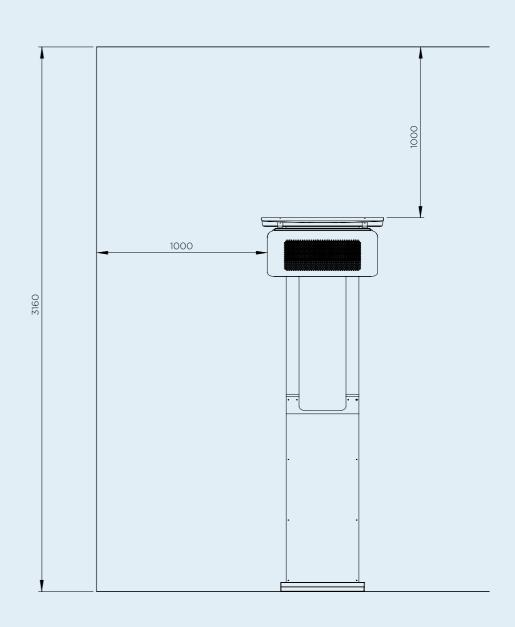


## PRODUCT MEASUREMENTS



## WALL & CEILING CLEARANCE







# ABOUT BROMIC GROUP

Bromic's reputation for industry and innovation reaches back to 1978. Initially a supplier of gas components, Bromic has since grown to become an international leader that designs, manufacture and distributes a diverse range of quality, engineered products on a global scale.

## **CONTACT BROMIC**

## **Asia Pacific**

10 Phiney Place Ingleburn Sydney NSW 2565 AUS Tel. +61 2 9426 5222

## **North America**

18 Technology Drive | STE 121 Irvine California 92618 USA Tel. 1800 301 1293

## **Europe**

Weinauallee 19 02763 Zittau Germany Tel. +49 358 3518 9885

BROMIC.COM/**HEAT**